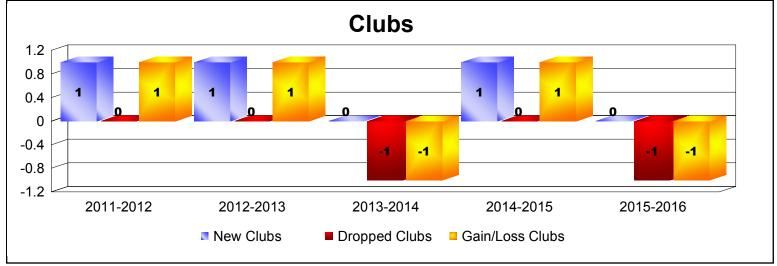
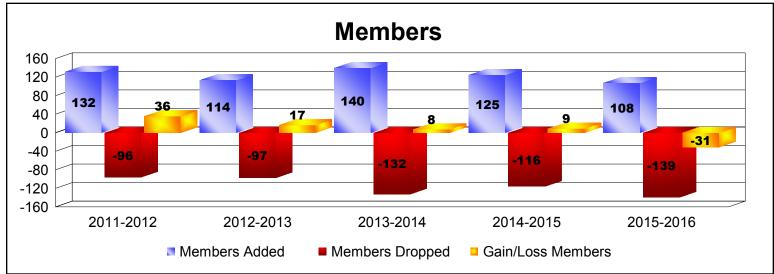
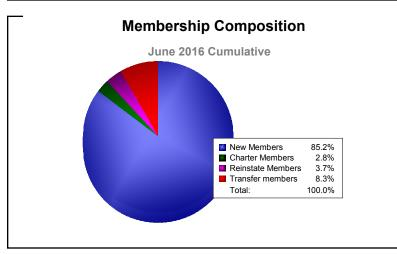
District 105 C

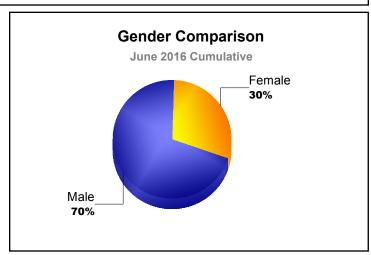
As of June 2016 Cumulative

Year	New Clubs	Dropped Clubs	Gain/ Loss Clubs	New Members	Charter Members	Reinstate Members	Transfer Members	Total Member Added	Total Members Dropped	Gain/ Loss Members
2011-2012	1	0	1	98	23	7	4	132	-96	36
2012-2013	1	0	1	69	33	3	9	114	-97	17
2013-2014	0	-1	-1	118	6	2	14	140	-132	8
2014-2015	1	0	1	90	28	2	5	125	-116	9
2015-2016	0	-1	-1	92	3	4	9	108	-139	-31
Average	1	0	0	93	19	4	8	124	-116	8









MBR0065 Page 1 of 1 9/15/2016 10:46:54AM